The Birth of the Manchu Nation Storyboard (Part 2)


By Edward Locke (edwardnlocke@yahoo.com)
May 30, 2018


Continued from Edward_Locke_Birth_Manchu_Nation_Storyboard_1 file


Final storyboard panels: Shown below are storyboard panels created in Photoshop with scanned drawings of graphic elements, with all required information listed in the tables.


Panel No. 1

Scene No: 1	Shot No: 1	Shot Type: full, establishing	Duration: 3	Camera Angle:	Camera Movement:
		shot turned to medium close-up	second	Eye level	Zooming
his mission for pea flowers, in the fore	ce, he adorned hi	hon started to prepare himself for mself with Rhododendron spring covered by giant flowers, r the Ever-White Mountain.	Dialog : Aisin-Gioro Bukuuri-Yongshon: "Hello, I am Aisin-Gioro Bukuuri-Yongshon, I am about to start a peace mission." Light country music as background sound.		
		luce himself waving his hands, lendron flower. A dove, symbol	Intensity Level: 1		




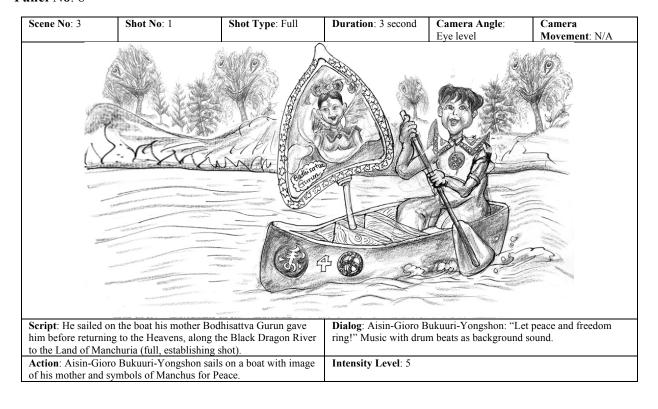









Scene No: 2	Shot No: 1	Shot Type: Full shot enclosing whole body	Duration : 3 second	Camera Angle: Eye level	Camera Movement: Panning, cut-in	
Magic Birches ar	nd Pines, to learn how	l arts in the Forest of v to defend himself, under Feacher, animals follow	country music as backs		t us start, 1, 2, 3!" Light	
Action : The Heavenly Kong Fu Teacher and Aisin-Gioro Bukuuri-Yongshon play Tai Ji Quan, a form of traditional oriental martial arts for bodily exercise and self-defense.			Intensity Level: 5			



































THE END